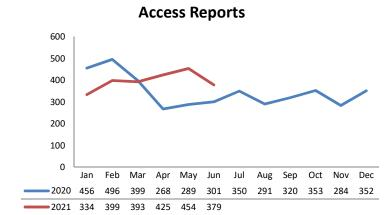


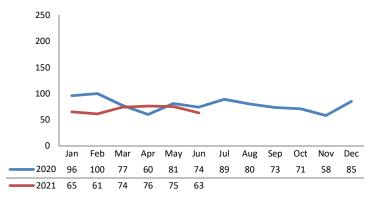
Dane County: Child Protective Services Dashboard - 2021 June





	<u>2020</u>	<u>2021 Est.</u>	<u>% Change</u>
Access Reports	4,159	4,808	+15.6%
Screened-In Reports	944	835	-11.6%
IA's Substantiated	167	154	-8.0%
IA's Completed	960	865	-9.9%
IA's Completed Timely	687	647	-5.8%
IA's Completed Late	273	218	-20.2%
IA F2F Timely	715	672	-6.1%
IA F2F Not Timely	245	194	-21.0%

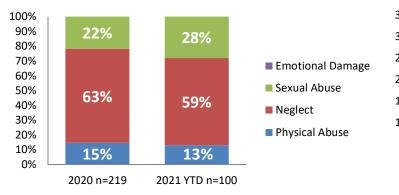
Access Reports Screened-In



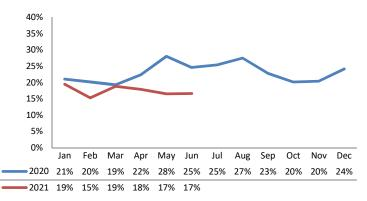
IA's Substantiated



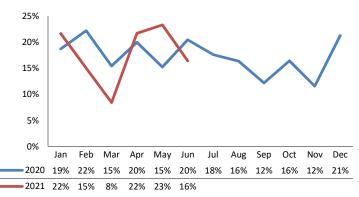
Substantiated Maltreatment Allegations



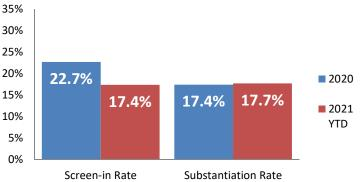
Screen-In Rate



Substantiation Rate



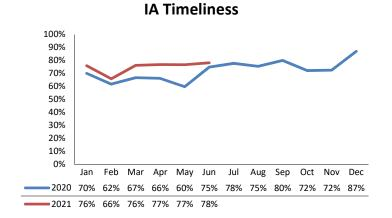


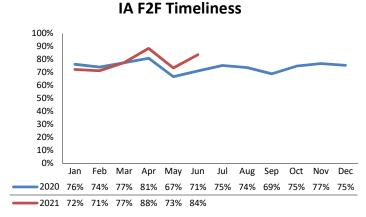




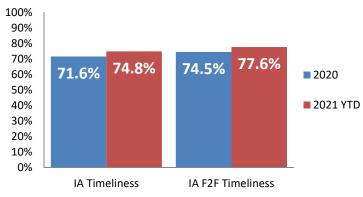
Dane County: Child Protective Services Dashboard - 2021 June



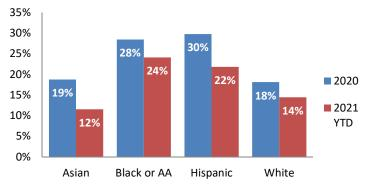




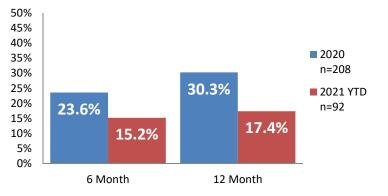
IA & IA F2F Timeliness Rates



Screen-In Rate by Race/Ethnicity

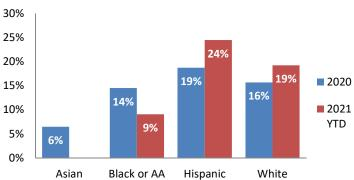


Re-Referral Rate



Sum of Unique Youth Screened In per Access Report by Race / Ethnicity

Race / Eth.	2020	2021 Est.	% Change
Asian	24	18	-24.4%
Black or AA	669	682	+1.9%
Hispanic	198	169	-14.4%
Native Am.	37	30	-18.2%
Unknown	9	0	-100.0%
White	426	379	-11.0%
Total	1,363	1,279	-6.2%



Substantiation Recurrence Rate



Substantiation Rate by Race/Ethnicity