

Dane County: Child Protective Services Dashboard - 2021 February



Access Reports

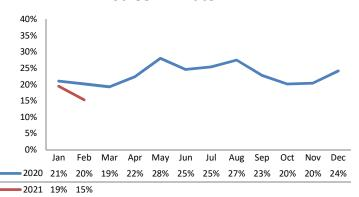


	<u>2020</u>	2021 Est.	% Change
Access Reports	4,159	4,535	+9.0%
Screened-In Reports	944	779	-17.4%
IA's Substantiated	167	180	+7.7%
IA's Completed	960	965	+0.5%
IA's Completed Timely	687	687	-0.0%
IA's Completed Late	273	278	+2.0%
IA F2F Timely	715	693	-3.1%
IA F2F Not Timely	245	272	+11.1%

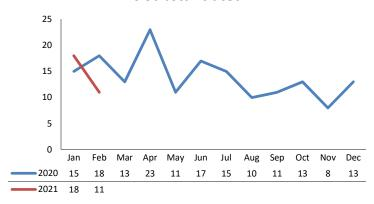
Access Reports Screened-In



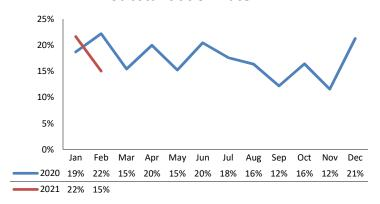
Screen-In Rate



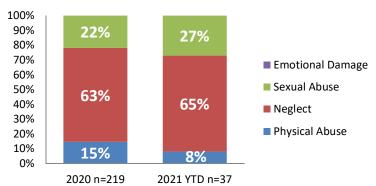
IA's Substantiated



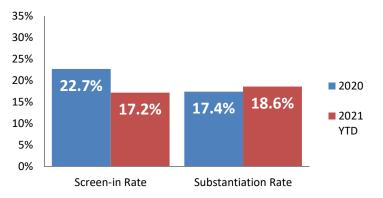
Substantiation Rate



Substantiated Maltreatment Allegations



Screen-In & Substantiation Rates

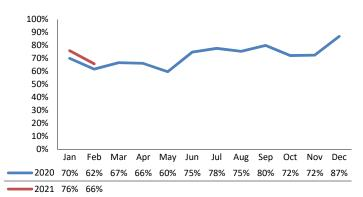




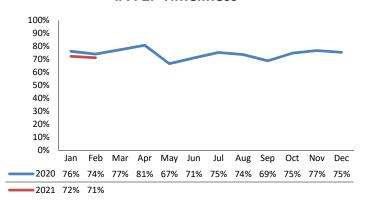
Dane County: Child Protective Services Dashboard - 2021 February



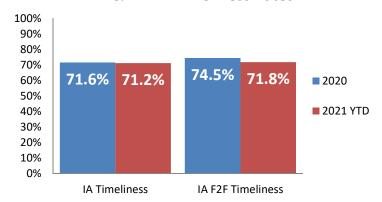




IA F2F Timeliness



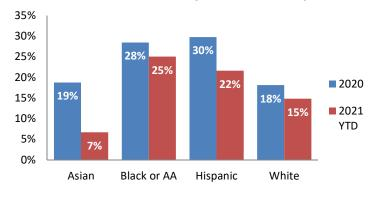
IA & IA F2F Timeliness Rates



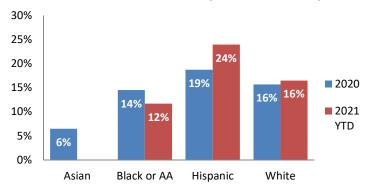
Sum of Unique Youth Screened In per Access Report by Race / Ethnicity

Race / Eth.	2020	2021 Est.	% Change
Asian	24	6	-74.2%
Black or AA	669	668	-0.1%
Hispanic	198	118	-40.6%
Native Am.	37	31	-16.4%
Unknown	9	0	-100.0%
White	426	390	-8.5%
Total	1,363	1,213	-11.0%

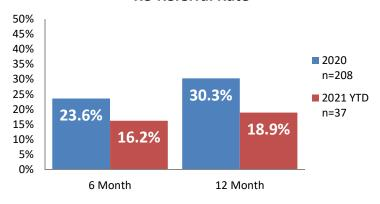
Screen-In Rate by Race/Ethnicity



Substantiation Rate by Race/Ethnicity



Re-Referral Rate



Substantiation Recurrence Rate

