

Dane County: Child Protective Services Dashboard - 2021 January

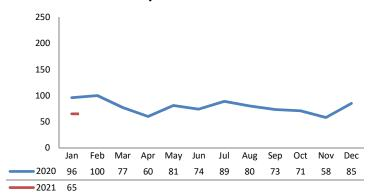


Access Reports

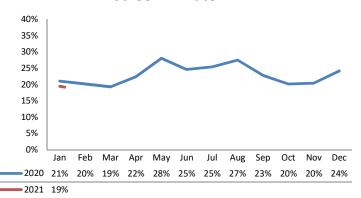


	<u>2020</u>	2021 Est.	% Change
Access Reports	4,159	3,933	-5.4%
Screened-In Reports	944	765	-18.9%
IA's Substantiated	167	213	+27.3%
IA's Completed	960	977	+1.8%
IA's Completed Timely	687	742	+8.0%
IA's Completed Late	273	235	-13.7%
IA F2F Timely	715	706	-1.2%
IA F2F Not Timely	245	271	+10.5%

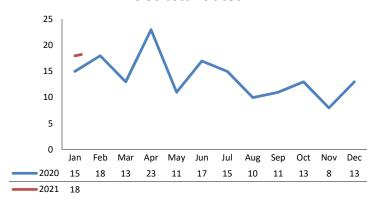
Access Reports Screened-In



Screen-In Rate



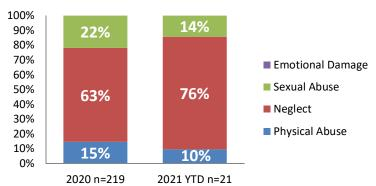
IA's Substantiated



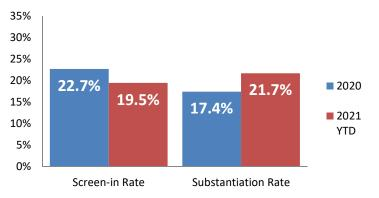
Substantiation Rate



Substantiated Maltreatment Allegations



Screen-In & Substantiation Rates

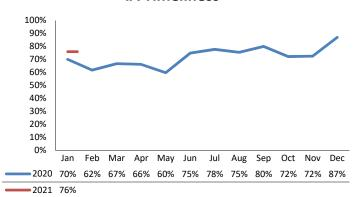




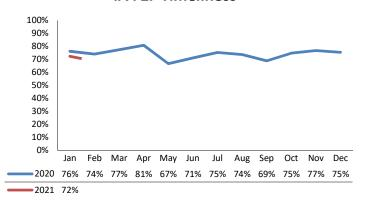
Dane County: Child Protective Services Dashboard - 2021 January



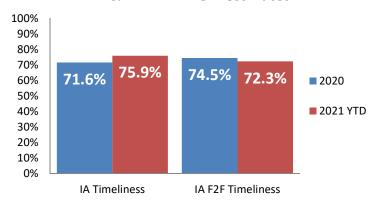




IA F2F Timeliness



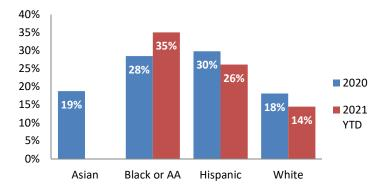
IA & IA F2F Timeliness Rates



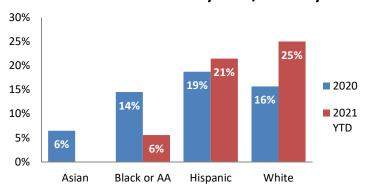
Sum of Unique Youth Screened In per Access Report by Race / Ethnicity

Race / Eth.	2020	2021 Est.	% Change
Asian	24	0	-100.0%
Black or AA	669	730	+9.1%
Hispanic	198	141	-28.6%
Native Am.	37	59	+59.1%
Unknown	9	0	-100.0%
White	426	353	-17.1%
Total	1,363	1,283	-5.8%

Screen-In Rate by Race/Ethnicity



Substantiation Rate by Race/Ethnicity



Re-Referral Rate



Substantiation Recurrence Rate

